

# 22-23 Climate Survey for Students

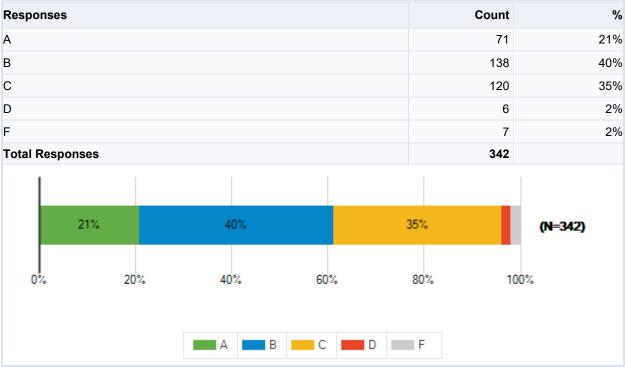
Survey Results

Wessendorff Middle School

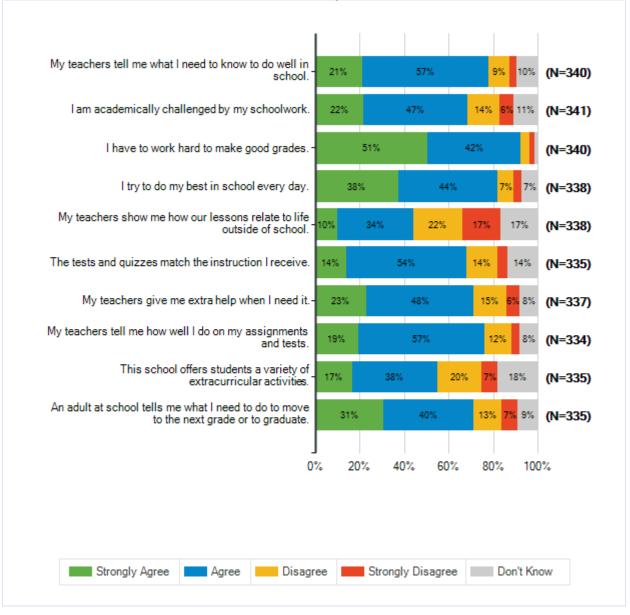
Lamar Consolidated ISD February 1 - March 21, 2023



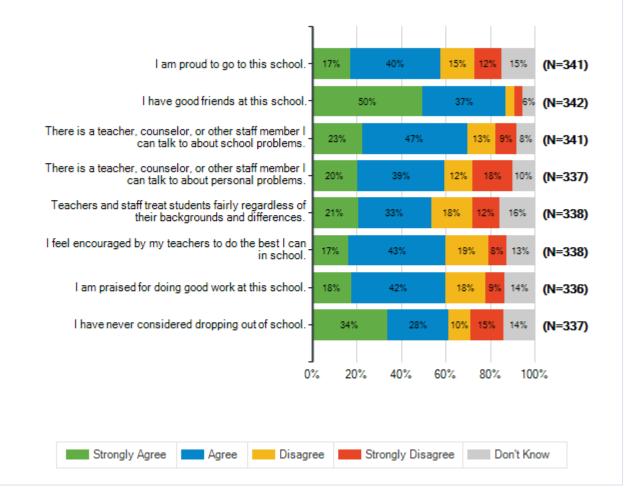
Students receive grades of A, B, C, D or F to report the quality of their work. What grade would you give the overall quality of the education at your school? On this scale, A represents outstanding, C is average and F is failing.



HC	w strongly do you agree or d	lisagree wit	h each of th	e following st	atements?		
		Strongly Agree	Agree	Disagree	Strongly Disagree	Don't Know	Total Responses
	My teachers tell me what I	72	193	32	10	33	
(a)	need to know to do well in school.	21%	57%	9%	3%	10%	340
	I am acadomically shallonged	74	160	49	20	38	
b)	I am academically challenged by my schoolwork.	22%	47%	14%	6%	11%	341
		172	142	14	7	5	
c)	I have to work hard to make good grades.	51%	42%	4%	2%	1%	340
		127	150	24	12	25	
d)	I try to do my best in school every day.	38%	44%	7%	4%	7%	338
	My teachers show me how	34	115	74	59	56	
e)	our lessons relate to life outside of school.	10%	34%	22%	17%	17%	338
	The tests and misses wetch	47	181	46	15	46	
(f)	The tests and quizzes match the instruction I receive.	14%	54%	14%	4%	14%	335
		78	162	49	20	28	
g)	My teachers give me extra help when I need it.	23%	48%	15%	6%	8%	337
	My teachers tell me how well	65	189	40	12	28	
h)	I do on my assignments and tests.	19%	57%	12%	4%	8%	334
	This school offers students a	56	128	67	24	60	
(i)	variety of extracurricular activities.	17%	38%	20%	7%	18%	335
	An adult at school tells me	103	135	42	25	30	
(j)	what I need to do to move to the next grade or to graduate.	31%	40%	13%	7%	9%	335



&r	ıbsp						
Ho	w strongly do you agree or d	lisagree wit	h each of th	e following st	atements?		
		Strongly Agree	Agree	Disagree	Strongly Disagree	Don't Know	Total Responses
	I am proud to go to this	59	138	51	42	51	
(a)	school.	17%	40%	15%	12%	15%	341
	I have good friends at this	170	127	14	12	19	
(b)	I have good friends at this school.	50%	37%	4%	4%	6%	342
	There is a teacher, counselor,	77	161	43	32	28	
(c)	or other staff member I can talk to about school problems.	23%	47%	13%	9%	8%	341
	There is a teacher, counselor, or other staff member I can	69	132	42	60	34	
(d)	talk to about personal problems.	20%	39%	12%	18%	10%	337
	Teachers and staff treat	70	111	62	42	53	
(e)	students fairly regardless of their backgrounds and differences.	21%	33%	18%	12%	16%	338
	I feel encouraged by my	56	147	64	28	43	
(f)	teachers to do the best I can in school.	17%	43%	19%	8%	13%	338
	I am project for doing good	60	142	59	29	46	
(g)	I am praised for doing good work at this school.	18%	42%	18%	9%	14%	336
	1 h	114	93	33	49	48	
(h)	I have never considered dropping out of school.	34%	28%	10%	15%	14%	337

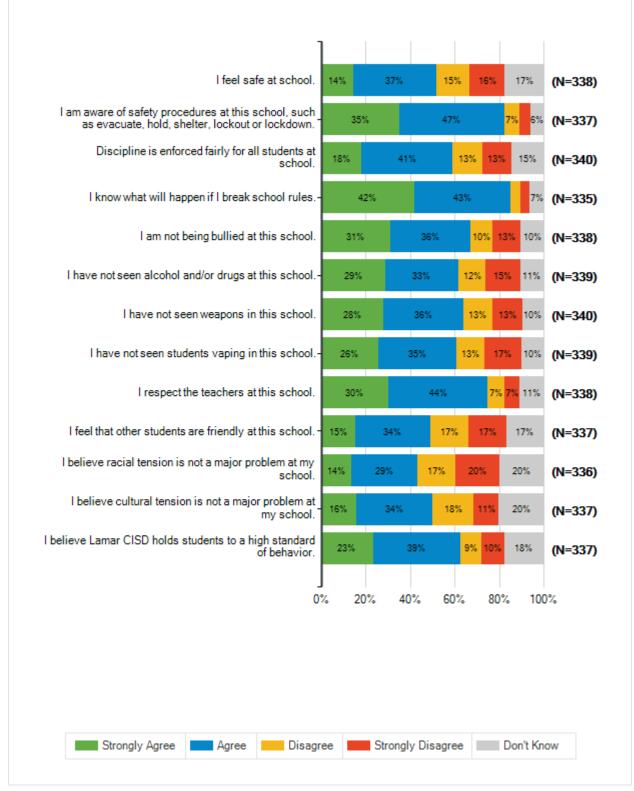


Ho	w strongly do you agree or d	lisagree wit	h each of th	e following s	tatements?		
		Strongly Agree	Agree	Disagree	Strongly Disagree	Don't Know	Total Response
	I receive support that	49	142	55	24	65	
(a)	addresses my individual needs.	15%	42%	16%	7%	19%	335
	I receive the support I need to	78	170	42	19	28	
b)	prepare for the next grade level/life after high school.	23%	50%	12%	6%	8%	337
		52	165	55	19	45	
c)	My teacher(s) is/are available when needed.	15%	49%	16%	6%	13%	336
		63	119	70	36	49	
(d)	I adapt to changes easily.	19%	35%	21%	11%	15%	337
		43	105	66	79	42	
(e)	I handle frustrations well.	13%	31%	20%	24%	13%	335
	I can complete all my	57	107	81	35	57	
(f)	assignments in a timely manner.	17%	32%	24%	10%	17%	337
	I receive support that addres				2% 16%		(N=335)
	grade le	evel/life after l	high school. <sup>-</sup>	23%	50%	12% 6% 8%	(N=337)
	My teacher(s) is/ar	e available w	hen needed	15%	49%	16% <mark>6%</mark> 13%	(N=336)
	1	adapt to cha	nges easily	19% 3	5% 21%	11% 15%	(N=337)
		l handle frust	rations well	13% 31%	20%	24% 13%	(N=335)
	l can complete all my assign	ments in a tim	ely manner	17% 32%	% 24%	10% 17%	(N=337)
			] 0%	\$ 20%	40% 60%	80% 100%	, >

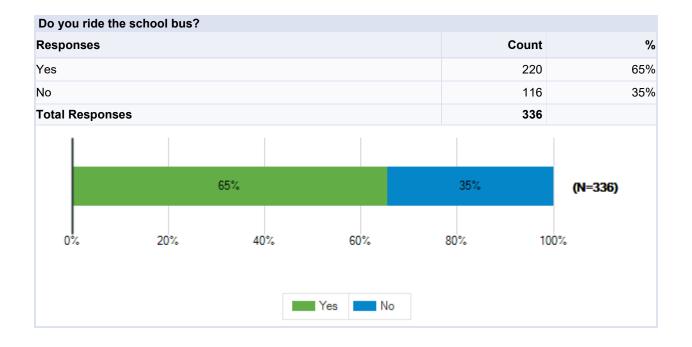
&n	bsp						
Но	w strongly do you agree or d	lisagree with	n each of th	e following st	atements?		
		Strongly Agree	Agree	Disagree	Strongly Disagree	Don't Know	Total Responses
	A principal, teacher, guidance counselor, or college & career facilitator has given	0	0	0	0	0	
(a)	career facilitator has given me advice on how to apply for scholarships.	0%	0%	0%	0%	0%	0
	A principal, teacher, guidance counselor, or college & career facilitator has given	0	0	0	0	0	
b)		0%	0%	0%	0%	0%	0
	A principal, teacher, guidance counselor, or college &	0	0	0	0	0	
(c)	career facilitator has explored post-high school career and education paths with me.	0%	0%	0%	0%	0%	0
	т	nere were r	o respon	ses to this q	uestion.		
		lere were i	lo respons	ses to this q	uestion.		

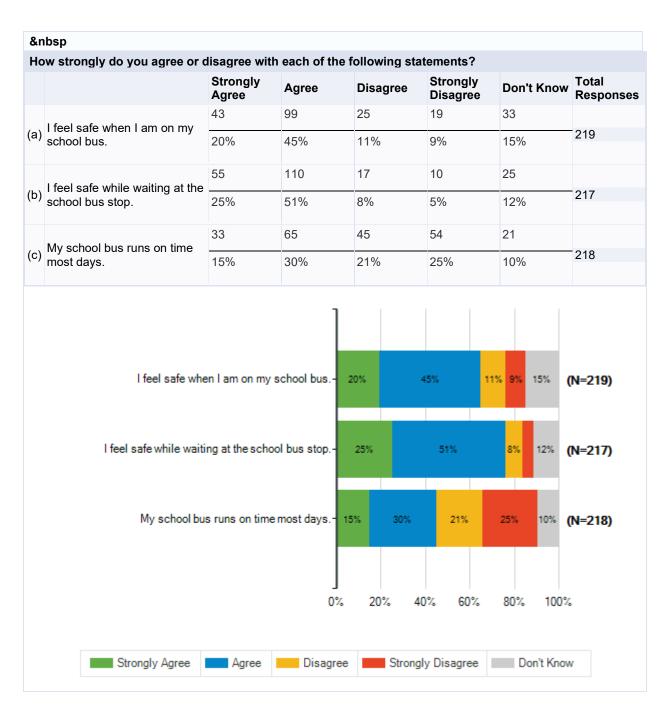
	w strongly do you agree or o	lisagree wit	h each of the	e following sta	atements?		
		Strongly Agree	Agree	Disagree	Strongly Disagree	Don't Know	Total Response
	My paranta/guardiana aak ma	155	133	25	17	11	
(a)	My parents/guardians ask me about my day at school.	45%	39%	7%	5%	3%	341
	My parents/guardians	58	140	81	24	39	
(b)	participate in school activities with me.	17%	41%	24%	7%	11%	342
	My parents/guardians communicate with my	85	144	35	17	60	
(c)	teachers about how I am doing in school.	25%	42%	10%	5%	18%	341
	doing in school. My parents/guardians or other family members help	128	146	29	19	20	
(d)	me with my homework if I ask.	37%	43%	8%	6%	6%	342
	My parents/guardians ask m	e about my da	ay at school	45%	39%	7% (	N=341)
	My parents/guardians ask m	e about my da	ay at school	45%	39%	7% (	N=341)
	My parents/guardians ask m	-			39% % 24'		N=341) N=342)
	My parents/guardians parti	cipate in scho	ool activities with me.				
	My parents/guardians parti My parents/guardians comm	cipate in scho	ool activities with me.		% 24	% 7% 11% (	
	My parents/guardians parti My parents/guardians comm about My parents/guardians or other	cipate in scho nunicate with r how I am doin	ool activities with me. my teachers ng in school. ers help me	17% 41	% 24	% <mark>7%</mark> 11% (	N=342)
	My parents/guardians parti My parents/guardians comm about My parents/guardians or other	cipate in scho nunicate with r how I am doin family memb	ool activities with me. my teachers ng in school. ers help me	17% 41 25%	% 241 42% 10	% <mark>7%</mark> 11% (	N=342) N=341)
	My parents/guardians parti My parents/guardians comm about My parents/guardians or other	cipate in scho nunicate with r how I am doin family memb	ool activities with me. my teachers ng in school. ers help me	17% 41 25% 37%	% 241 42% 10	% <mark>7%</mark> 11% (	N=342) N=341) N=342)
	My parents/guardians parti My parents/guardians comm about My parents/guardians or other	cipate in scho nunicate with r how I am doin family memb	ool activities with me. my teachers ng in school. ers help me vork if I ask.	17% 41 25% 37%	% 241 42% 10 43%	<ul> <li>7% 11% (</li> <li>18% (</li> <li>8% 6%6% (</li> </ul>	N=342) N=341) N=342)

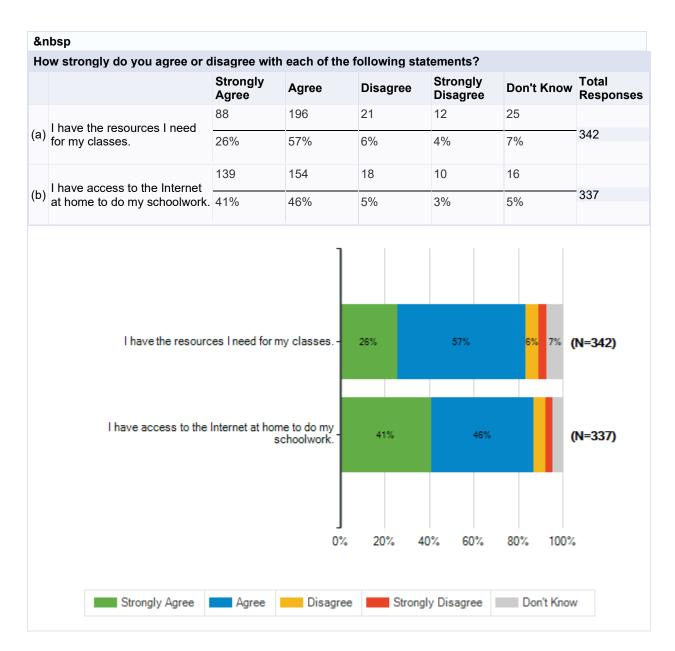
	w strongly do you agree or d	Strongly					Total
		Agree	Agree	Disagree	Strongly Disagree	Don't Know	Responses
		49	126	50	54	59	
(a)	l feel safe at school.	14%	37%	15%	16%	17%	338
	l am aware of safety procedures at this school,	119	158	23	17	20	
(b)	such as evacuate, hold, shelter, lockout or lockdown.	35%	47%	7%	5%	6%	337
		62	139	45	44	50	
(c)	Discipline is enforced fairly for all students at school.	18%	41%	13%	13%	15%	340
	I know what will happen if I	141	144	15	13	22	
(d)	break school rules.	42%	43%	4%	4%	7%	335
	I am not being bullied at this	106	121	33	43	35	
(e)	school.	31%	36%	10%	13%	10%	338
	I have not seen alcohol	98	111	42	52	36	
(f)	and/or drugs at this school.	29%	33%	12%	15%	11%	339
	I have not seen weapons in	95	122	45	45	33	
(g)	this school.	28%	36%	13%	13%	10%	340
	I have not seen students	87	119	43	56	34	
(h)	vaping in this school.	26%	35%	13%	17%	10%	339
		103	150	25	23	37	
(i)	I respect the teachers at this school.	30%	44%	7%	7%	11%	338
		52	113	58	57	57	
(j)	I feel that other students are friendly at this school.	15%	34%	17%	17%	17%	337
	I believe racial tension is not	46	99	58	66	67	
(k)	a major problem at my school.	14%	29%	17%	20%	20%	336
	I believe cultural tension is	53	116	62	38	68	
(I)	not a major problem at my school.	16%	34%	18%	11%	20%	337
	I believe Lamar CISD holds	79	132	31	35	60	
(m)	students to a high standard of behavior.	23%	39%	9%	10%	18%	337



	llying						
		Strongly Agree	Agree	Disagree	Strongly Disagree	Don't Know	Total Responses
	If I tell a teacher or other adult	67	137	46	40	50	
(a)	that someone is bullying me, that person will do something to help.	20%	40%	14%	12%	15%	340
	Studente here make it aleer	32	85	80	82	58	
(b)	Students here make it clear that bullying is not tolerated.	9%	25%	24%	24%	17%	337
	Taaahara hara maka it alaar	108	140	21	29	36	
(c)	Teachers here make it clear that bullying is not tolerated.	32%	42%	6%	9%	11%	334
	If I tell a teacher or ot bullying me, that person v	her adult that will do someti	someone is ning to help.	20% 4	40% 14%	6 12% 15% (	N=340)
	If I tell a teacher or oth bullying me, that person v Students here make it	will do sometl	hing to help. <sup>-</sup>	20% 4 % 25%			N=340) N=337)
	bullying me, that person v	vill do sometl t clear that bu	ning to help. <sup>–</sup> Ilying is not tolerated. <sup>–</sup> s			4% 17% (	-
	bullying me, that person v Students here make it	vill do sometl t clear that bu	hing to help. Ilying is not tolerated s	1% 25%	24% 24	4% 17% (	N=337)
	bullying me, that person v Students here make it	vill do sometl t clear that bu	hing to help. Ilying is not tolerated s	% 25% 32%	24% 24	4% 17% (	N=337) N=334)





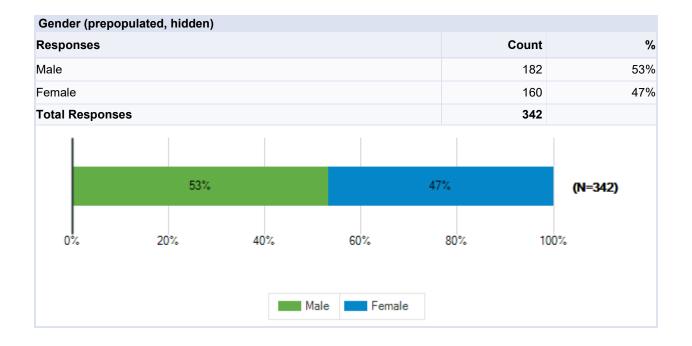


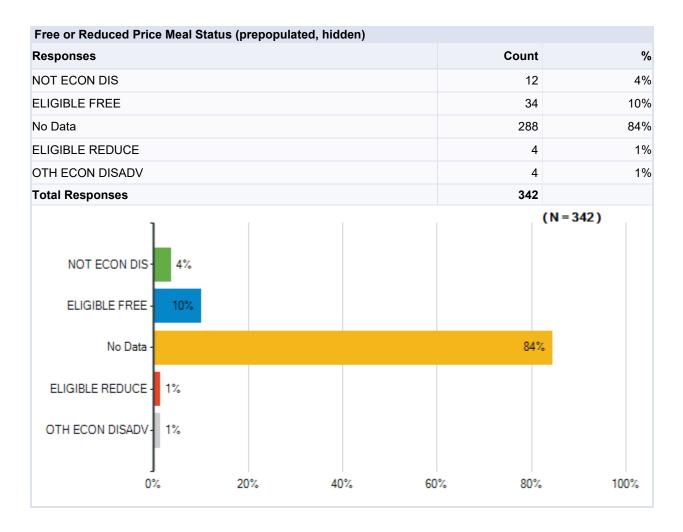
	ngly do you agree or c	Strongly Agree	Agree	Disagree	Strongly Disagree	Don't Know	Total Response
		26	116	96	61	41	
a) My sc	hool is kept clean.	8%	34%	28%	18%	12%	340
	hool is well-maintained,	66	151	50	28	46	
) and h	orking air conditioning eat, good lighting and ept grounds.	19%	44%	15%	8%	13%	341

		Strongly Agree	Agree	Disagree	Strongly Disagree	Don'i	t Know	Total Responses
	All students have equitable	69	169	28	9	63		
a)	access and opportunity to succeed.	20%	50%	8%	3%	19%		338
	The district distributes	53	155	26	14	89		
(b)	resources equitably to all schools in the district.	16%	46%	8%	4%	26%		337
	The campus equitably	66	150	20	10	90		
(c)	represents students and families of diverse backgrounds.	20%	45%	6%	3%	27%		336
	Curriculum motoriale ere	54	110	26	12	131		
(d)	Curriculum materials are culturally diverse.	16%	33%	8%	4%	39%		333
	All students have equitable	access and o	opportunity to succeed.	20%	50%	8% 1	19% (1	N=338)
	All students have equitable The district distribute	s resources e	succeed.		50% 6% 89			N=338) N=337)
		s resources e schools i sents students	quitably to all n the district.		6% 87		<sup>3%</sup> (1	
	The district distribute	s resources e schools i ents students of diverse b	quitably to all n the district. and families backgrounds.	16% 4	6% 87 45% 6	6 26	% (I	N=337)

		Strongly Agree	Agree	Disagree	Strongly Disagree	Don't Know	Total Responses	
	School leaders and staff at	99	160	15	14	51		
(a)	my school are welcoming to families of all cultures.	29%	47%	4%	4%	15%	339	
	School leaders and staff at	87	151	23	8	71		
b)	my school are welcoming to families of all economic backgrounds.	26%	44%	7%	2%	21%	340	
	School leaders and staff at my school are welcoming to	104	158	11	9	54		
(c)	families of all races/ethnicities.	31%	47%	3%	3%	16%	336	
	School leaders and staff at	107	158	17	7	49		
(d)	my school are welcoming to families of all religions.	32%	47%	5%	2%	14%	338	
	School leaders and staff at my school are welcoming to	111	153	12	9	53		
(e)	families who speak languages other than English.	33%	45%	4%	3%	16%	338	
	School leaders and staff at my	families of	all cultures.	29%	47%	15% (	N=339)	
	School leaders and staff at my families of al	school are w l economic ba	elcoming to ackgrounds.	26%	44%	7% 21% <b>(</b>	N=340)	
	School leaders and staff at my famili	school are w es of all races	elcoming to /ethnicities.	31%	47%	16% (	N=336)	
	School leaders and staff at my	school are w families of a	velcoming to all religions.	32%	47%	14% (	N=338)	
		school are w		33%	45%	16% (	N=338)	
	School leaders and staff at my families who speak lang		ian English.					
			nan English.	20% 4	10% 60%	80% 100%		

Resp	onses				Count	%
5					0	0%
;					342	100%
					0	0%
		0				0%
				0	0%	
0				0	0%	
1					0	0%
2	Responses				0 342	0%
5-	0%					N = 342) 100%
7	0%					
8-	0%					
9-	0%					
10 -	0%					
11-	0%					
12 -	0%					

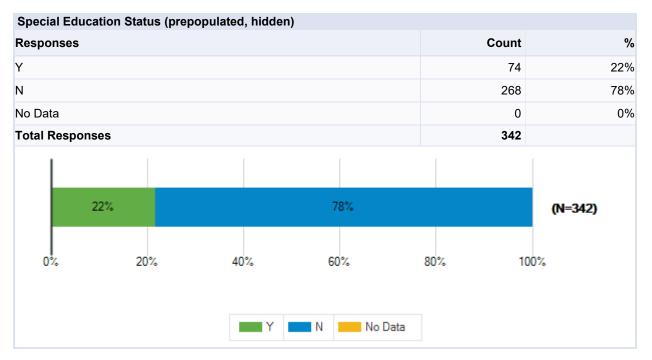


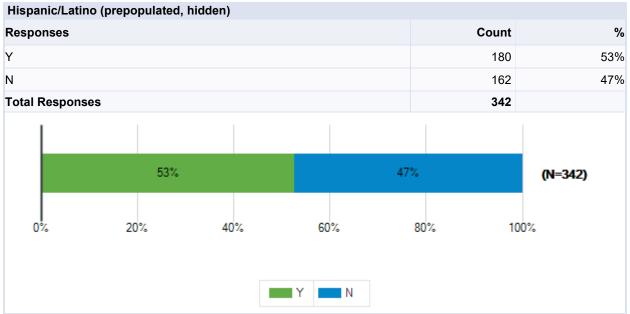


Language Spoken at Home(prepopulated, hidden)		
Responses	Count	%
AFRIKAANS	1	0%
AKAN	0	0%
ALBANIAN, TOSK	0	0%
AMHARIC	0	0%
ARABIC	2	1%
BALINESE	0	0%
BENGALI	0	0%
BOSNIAN	0	0%
BURMESE	0	0%
CAMBODIAN	0	0%
CANTONESE	1	0%
CEBUANO	0	0%
CHAOCHOW/TEOCHIU	1	0%
CHINESE	0	0%
CROATIAN	0	0%
CROW	0	0%
CZECH	0	0%
EFIK	1	0%
ENGLISH	246	72%
ESKIMO	0	0%
ESTONIAN	0	0%
ETHIOPIC	0	0%
EWE	0	0%
FARSI	2	1%
FINNISH	0	0%
FRENCH	1	0%
FUKIEN/HOKKIEN	0	0%
GERMAN	0	0%
GUJARATI	1	0%
HAINANESE	0	0%
HAITIAN-CREOLE	0	0%
НАККА	0	0%
HAUSA	0	0%
HEBREW	0	0%
HINDI	2	1%
HUNGARIAN	0	0%
IBO/IGBO	1	0%
ILONGGO	0	0%

22-23 Climate Survey		
INDONESIAN	0	0%
ITALIAN	0	0%
JAPANESE	0	0%
KACHE	0	0%
KONKANI	0	0%
KOREAN	0	0%
KRIO	0	0%
KURDISH	0	0%
LAOTIAN	0	0%
LINGALA	0	0%
LITHUANIAN	0	0%
LUGANDA	0	0%
MALAY	0	0%
MALAYALAM	1	0%
MANDARIN	0	0%
MANDE	0	0%
MARATHI	0	0%
NATIVE AMERICAN LANGUAGES	0	0%
NEPALI	1	0%
NORWEGIAN	0	0%
No Data	0	0%
ORIYA	0	0%
OTHER LANGUAGES	1	0%
PANJABI	0	0%
PASHTO	0	0%
PILIPINO	0	0%
POLISH	0	0%
PORTUGUESE	0	0%
RUSSIAN	1	0%
SAMOAN	0	0%
SERBIAN	0	0%
SHANGHAI	0	0%
SHONA	0	0%
SIKKIMESE	0	0%
SINDHI	0	0%
SINHALESE	0	0%
SOMALI	0	0%
зотно	0	0%
SPANISH	67	20%
SWAHILI	1	0%
SWEDISH	0	0%

TAIWANESE/FORMOSAN/MIN NAN	0	0%
TAMIL	0	0%
TELUGU	0	0%
THAI	0	0%
TIBETAN	0	0%
TIGRINYA	0	0%
TIWA	0	0%
TURKISH	0	0%
UKRAINIAN	0	0%
URDU	2	1%
VIETNAMESE	7	2%
YORUBA	2	1%
Total Responses	342	





esponses /hite sian	Count	%
	170	
sian	179	52%
	33	10%
merican Indian or Alaskan Native	18	5%
ack or African American	110	32%
ative Hawaiian or Other Pacific Islander	2	1%
otal Responses	342	
White 52' Asian 10% American Indian or Alaskan Native 5% Black or African American Native Hawaiian or Other Pacific Islander 1%	%	(N = 342) 80% 100%

